

ALUMINUM RAILINGS



AMERICAN STRUCTURES & DESIGN

Whatever your project demands, AS&D aluminum railings are:

- Lightweight
- Easy-to-handle
- Manufactured in America
- LEED qualified

- Durable
- Environmentally sustainable
- Maintenance-free

STRENGTH MEETS CURB APPEAL

- Partial factory fabrication, allowing quick and efficient installation to your as-built conditions, eliminating costly measurement errors
- Easily shipped as components, saving thousands on freight costs
- Lightweight aluminum design, while still retaining exceptional durability
- Does not rust, rot, swell, warp, twist, split, or crack requiring little to no user maintenance



RESIDENTIAL AND COMMERCIAL APPLICATIONS

AS&D Railing Systems offer versatile solutions for:

- Balconies
- Decks
- Terraces
- Stairs

- Windbreaks
- Privacy screens
- Swimming pool protection

MULTIPLE DESIGN OPTIONS

Top Rail options:

- Round Top TR100
- Flat Top TR200
- Add-A-Top TR400
- Square Top TR600
- Elliptical Top TR999

Infill options:

- Glass
- Picket
- Cable
- Perforated/Mesh

UNIQUE CUSTOM DESIGN EXTRUSIONS*

- Tailor-made railing profiles
- Custom extrusions per your specific design requirements
- Expert customer service guiding you through the design process
- 100% customer satisfaction before the final production run
- *Minimum quantities, die and design fees may apply





ALUMINUM DESIGN VS. TRADITIONAL STEEL

AS&D Aluminum Balcony and Railing Systems

Steel

Factory prefabrication and painted for faster installation





Virtually maintenance free, no rust, rot, swelling, splits or cracking





Lightweight, easy-to-handle, and move on the job site





Uniform factory production





Multiple cost saving delivery options:

- Extrusions
- Knock-down
- Pre-assembled





Choice of baked-on enamel or anodized finishes





Can be modified and assembled on site using standard chop saw and drill









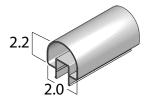


Traditional Steel

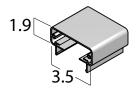
DESIGN YOUR RAILING SYSTEM

CHOOSE A TOP RAIL STYLE

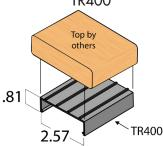
Round Top TR100



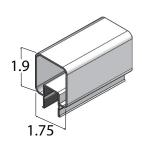
Flat Top TR200



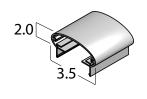
Add-A-Top TR400



Square Top TR600



Elliptical Top TR999



CHOOSE AN INFILL OPTION



Glass

- Unobstructed view
- Excellent wind break
- ¼" tempered glass



Picket

- Classic design
- Economical
- 5/8" x 5/8" Picket



Cable

- Modern design
- · See-through railing
- 1/8" or 3/16"



Perforated/Mesh

- Modern design
- Multiple pattern options



Midrail Design

Multiple infill options

TR100/600 STAIR OPTIONS



Glass



Picket



Cable



Perforated/Mesh

CHOOSE A MOUNTING STYLE

Surface Mount



Fascia Mount





Flush Mount



Core Mount



Knife Plate



CHOOSE A FINISH COLOR



Black (Stock)



White (Stock)



Brown (Stock)



Anodized*

*Additional Cost Applies



Custom*

*Additional Cost Applies

American Structures & Design - WA | 1801 132nd Ave. E | STE 100 | Sumner, WA 98390 | P: 253-833-4343 | F: 253-833-4545 American Structures & Design - OR | 13444 NE Jarrett St. | Portland, OR 97230 | P: 971-645-4201 | F: 971-645-4212

